Air Cargo at Minneapolis – St. Paul International Airport



Center for Transportation Studies
Brian Peters – Director, Air Service Development
Metropolitan Airports Commission
March 6, 2025

MSP Airlines with Cargo Operations























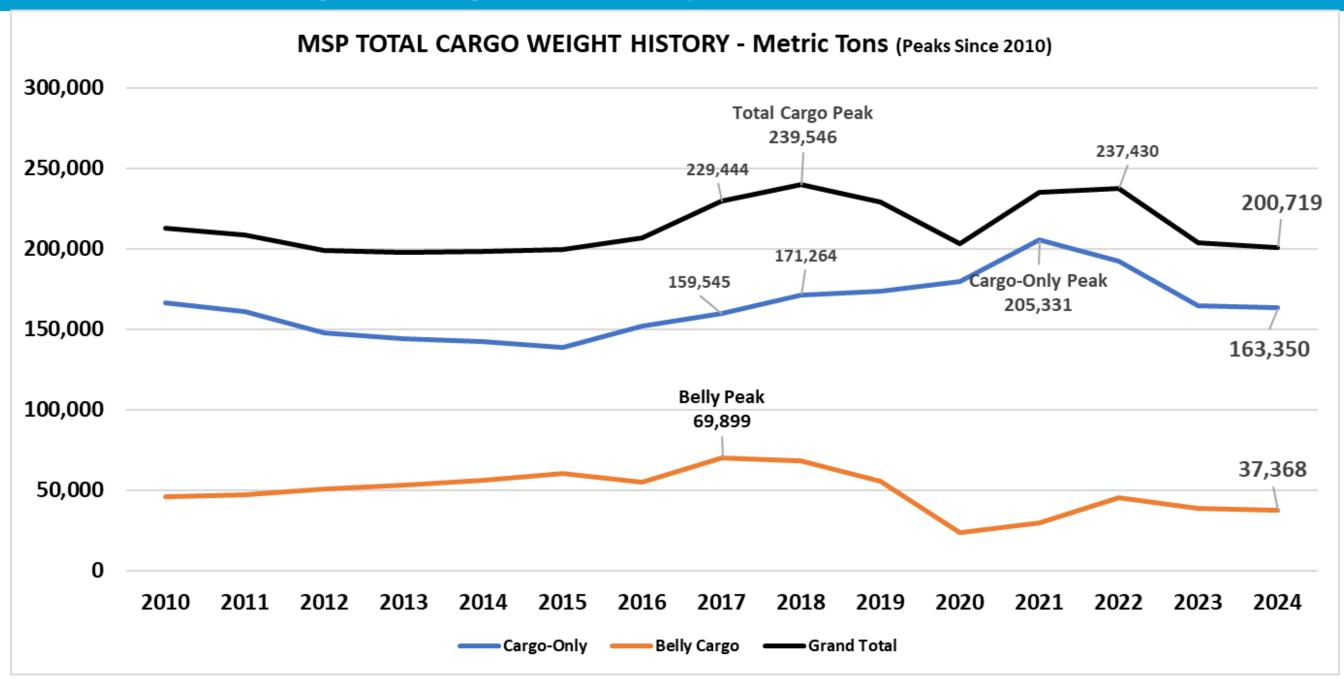




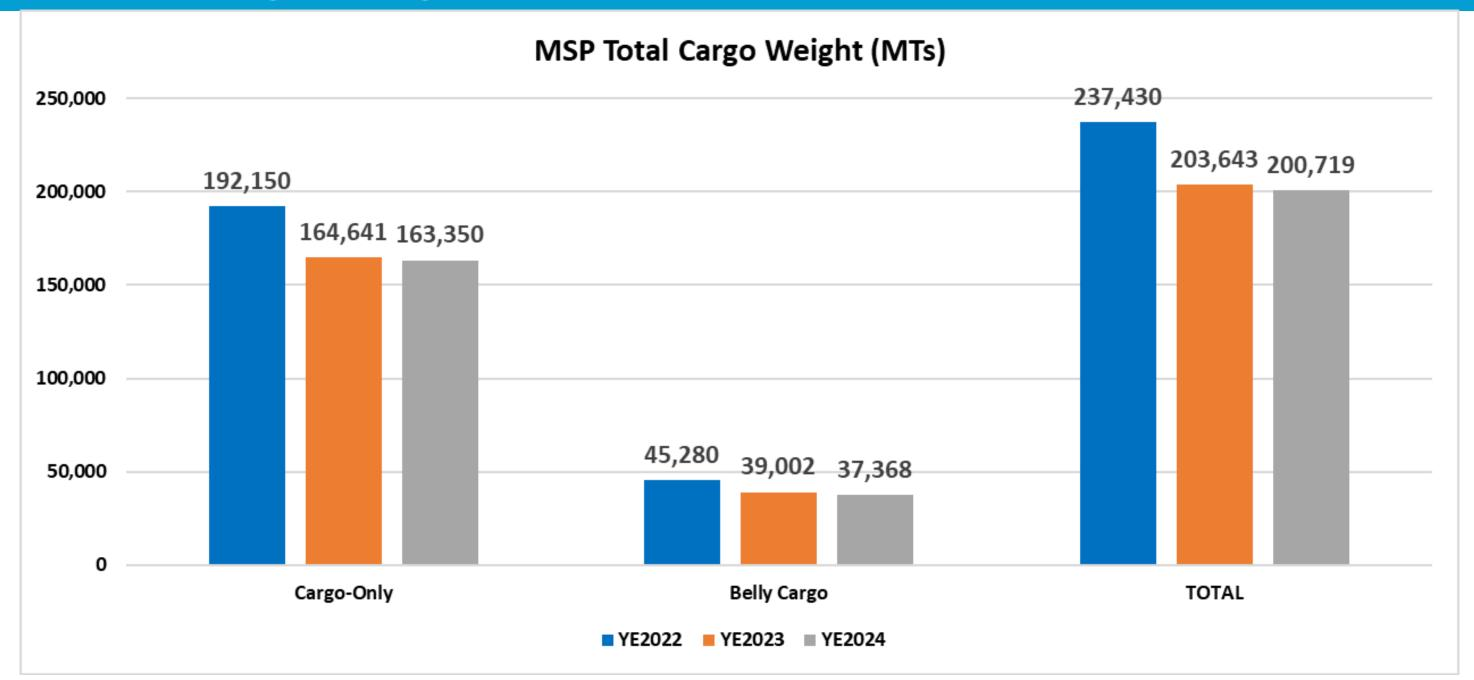




MSP Total Cargo Weight History



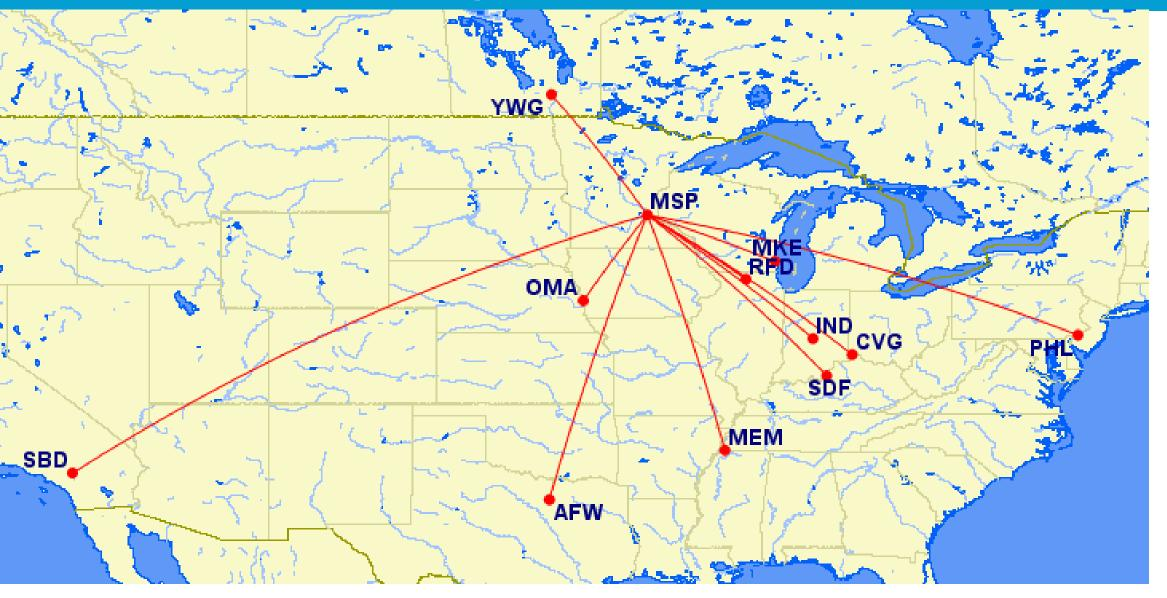
Total Cargo Weight Breakdown



Air Cargo (Freight & Mail) in Metric Tons Rankings (2023)

NAM Ranking	City/State	Airport Name	Airport Code	Total Cargo 2023	Total Cargo 2019	Change (2023 v 2019)
1	Memphis TN	Memphis International Airport	MEM	3,881,211	4,322,740	-10.2%
2	Anchorage AK	Ted Stevens Anchorage International Airport	ANC	3,380,374	2,745,348	23.1%
3	Louisville KY	Louisville International Airport	SDF	2,727,820	2,790,109	-2.2%
4	Miami FL	Miami International Airport	MIA	2,525,591	2,092,472	20.7%
5	Los Angeles CA	Los Angeles International Airport	LAX	2,130,835	2,091,622	1.9%
6	Chicago IL	O'Hare International Airport	ORD	1,906,463	1,758,119	8.4%
7	Cincinnati OH	Cincinnati/Northern Kentucky International Airport	CVG	1,900,270	1,132,643	67.8%
8	New York NY	John F. Kennedy International Airport	JFK	1,477,298	1,311,164	12.7%
9	Indianapolis IN	Indianapolis International Airport	IND	983,420	917,006	7.2%
10	Ontario CA	LA/Ontario International Airport	ONT	704,929	700,050	0.7%
11	Dallas/Fort Worth TX	Dallas/Ft Worth International Airport	DFW	702,189	893,441	-21.4%
12	Newark NJ	Newark Liberty International Airport	EWR	665,556	805,537	-17.4%
13	Atlanta GA	Hartsfield-Jackson Atlanta International Airport	ATL	579,331	640,276	-9.5%
14	Oakland CA	Oakland International Airport	OAK	561,732	587,015	-4.3%
15	Honolulu HI	Honolulu International Airport	HNL	558,030	545,227	2.3%
16	Houston TX	George Bush Intercontinental Airport	IAH	523,569	513,378	2.0%
17	San Francisco CA	San Francisco International Airport	SFO	484,100	546,436	-11.4%
18	Philadelphia PA	Philadelphia International Airport	PHL	475,287	551,112	-13.8%
19	Rockford IL	Chicago Rockford International Airport	RFD	439,376	327,602	34.1%
20	Seattle WA	Seattle-Tacoma International Airport	SEA	417,052	453,549	-8.0%
21	Phoenix AZ	Sky Harbor International Airport	PHX	325,122	356,565	-8.8%
22	Denver CO	Denver International Airport	DEN	309,086	304,751	1.4%
23	Fort Worth TX	Fort Worth Alliance	AFW	292,567	164,654	77.7%
24	Portland OR	Portland International Airport	PDX	282,732	287,943	-1.8%
25	Boston MA	Logan International Airport	BOS	262,230	324,932	-19.3%
26	Baltimore MD	Baltimore/Washington International Thurgood Marshall Airport	BWI	244,365	226,795	7.7%
27	Washington DC	Washington Dulles International Airport	IAD	213,162	273,385	-22.0%
28	Minneapolis MN	Minneapolis/St Paul International Airport	MSP	203,643	228,683	-10.9%
29	Orlando FL	Orlando International Airport	MCO	192,759	228,521	-15.6%
30	Charlotte NC	Charlotte Douglas International Airport	CLT	173,961	183,900	-5.4%
31	Salt Lake City UT	Salt Lake City International Airport	SLC	162,305	201,177	-19.3%
32	Hartford CT	Bradley International Airport	BDL	157,778	166,554	-5.3%
33	Detroit MI	Detroit Metropolitan Wayne County Airport	DTW	157,704	213,495	-26.1%
Source: Airports Council International - North America Annual Traffic Reports						

Mainline Jet Freighter Destinations



FedEx

- Memphis
- Indianapolis
- Omaha
- Fort Worth

UPS

- Louisville
- Rockford
- Winnipeg
- Philadelphia

Amazon

- Fort Worth
- Cincinnati
- San Bernadino

DHL

- Cincinnati
- Milwaukee

Regional Turboprop Feeder Destinations

Regional Turboprop Feeder Operators:

- Bemidji Aviation
- Encore Air Cargo
- Mountain Air
- IFL
- CSA Air





Recent Cargo Study Summary

- Air Cargo Demand Study completed in November 2024, following baseline study completed in 2021. Key findings:
 - MSP region is home to large concentrations of MedTech companies which generate substantial demand for air cargo services, particularly to international markets.
 - MedTech industry is highly fragmented with relatively few large companies and many small companies.
 - Demand for MedTech is global in nature, with many geographically dispersed sub-markets.
 - Chicago O'Hare (ORD) presents a strong value proposition for international air cargo shipments to/from Minnesota.
 - Additional cargo facilities needed at MSP to maximize growth potential.

